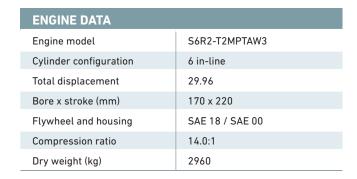


S6R2-T2MPTAW3 610 kW | MARINE GENERATOR IMO TIER II

MITSUBISHI MARINE ENGINE

RELIABLE MECHANICAL ENGINE





Method of operation	4-stroke, water-cooled diesel engine, with direct-injection, turbocharger and air-cooler
Cooling method	separate high and low temperature cooling circuit; charge air cooler by closed freshwater system controlled by thermostat (intercooler)

RATING ^{1,2}			
Application	Diesel-Electric Propulsion	Auxiliary Generator	
Rating	DEP	Prime	
Output (kW)	610	610	
Output (bhp)	818	818	
Engine speed (rpm)	1200	1200	
Emissions	IMO	IMO Tier II	

¹ For rating definitions, please see our website.

²Atmospheric condition: barometic pressure: 100kPa, ambient temperature: 298K, relative humidity: 30%.



STANDARD AND OPTIONAL EQUIPMENT

STANDARD EQUIPMENT

Fuel system

- Flexible fuel supply and return hoses
- Fuel feed pump
- Fuel fine filters, change-over type
- Fuel injection pump
- Dual walled high-pressure fuel lines
- Fuel injectors

Lubricating oil system

- Wet type oil pan with inspection covers
- Oil pressure pump, gear driven
- Lubricating oil filters, change-over type
- By-pass filter
- Oil cooler with thermostat

Starting and electrical system

- Electric starter (Earth floated 24V)
- · Alternator, 30 Amps.
- Stop solenoid (ETS)

Cooling system

- Fresh water pump including piping and thermostat (HT)
- Front pulley PTO standard

Air inlet system

- Mitsubishi turbocharger
- Air inlet silencer with pre-cleaner

• Inlet air aftercooler or intercooler

• Inlet manifolds or ducts

Exhaust system

• Stainless steel insulation (SOLAS)

Other

- · Mounting brackets for rigid mounting
- Flywheel and housing, SAE standard
- Torsional vibration damper

OPTIONAL EQUIPMENT

Classification

We are cooperating with many of the major classification societies.

Governor (mandatory)

• Electronic governor, with speed control box

Fuel system

• Drip tray fuel filters

Lubricating oil system

- Lubricating oil drain pump
- Pre-lubrication oil system
- Drip tray oil filters

Monitoring system

- Complete digital monitoring system
- Sensor package; sensors mounted on engine with terminal box

Starting and electrical system

• Air starter motor (30 bar)

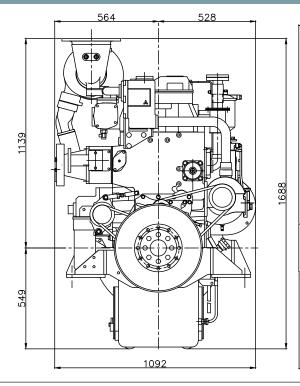
Cooling system

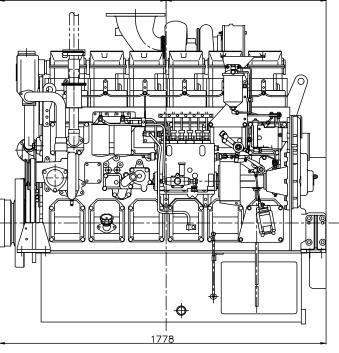
- Cooling system with freshwater pump, V-belt including piping and thermostat (LT)
- Cooling water heater with circulation pump

Exhaust system

• Flexible expansion joint

DIMENSIONS





More information

Contact your local dealer for more information regarding Mitsubishi Marine Engines and optional equipment or, visit <u>www.mtee.eu</u>